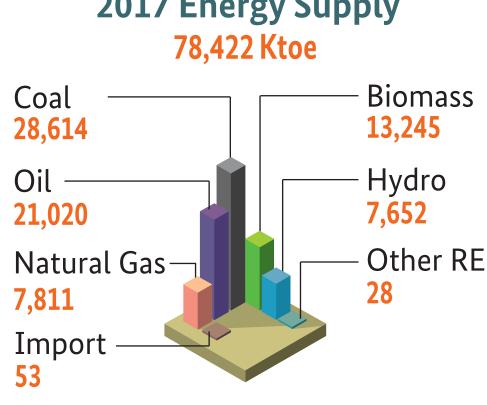


0.4% Solar PV &

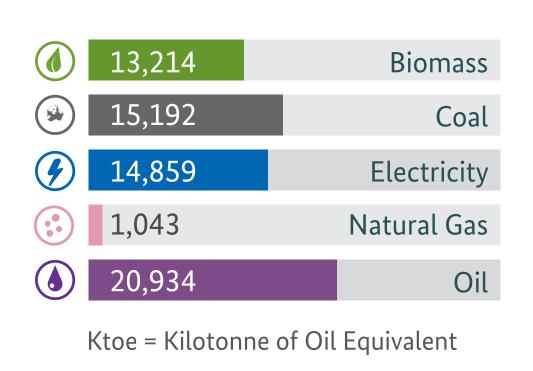
others

#### 42 % Coal 38 % Hydro Natural Gas 18 % Others 1.4 % 0.3 % Oil Other RE 0.2 % **Biomass** 0.2 %




### **2018 Final Energy Consumption** by Fuel (Ktoe)

**Coal 39%** 



### **2018 Fuel Consumption by Sector**



# **NATIONAL POLICY**



2016

# Socio-economic development plan

Resolution No. 98/2015/QH13, The energy consumption rate per GDP unit will decrease by 1.5% from 2015

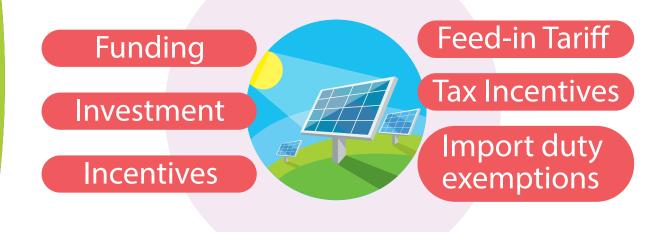
### Approval of the Revised National Power Development Master Plan

Decision No. 428/QD-TTg, The target is to ensure that most of rural households will have access to and utilize electricity by 2020

# 2017

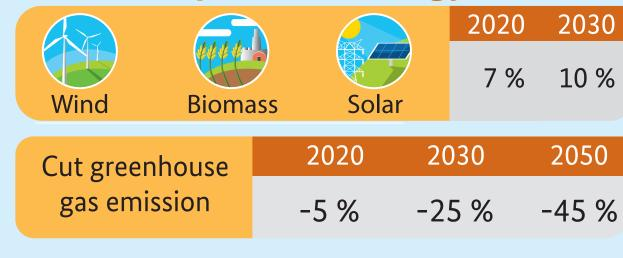
### Prime Minister Decision for Solar **Power Project Development**

Decision No.11/2017/QD-TTg, Encouragement of the development of solar power projects



### 2015

#### **RE Development Strategy**



# 2012 Labeling for energy used

facilities and equipment Circular No. 07/2012/TT-BCT, Regulating

procedures for energy labeling for energy-using equipment



Hydro

20,170 MW

**Biomass** 

325 MW

Wind

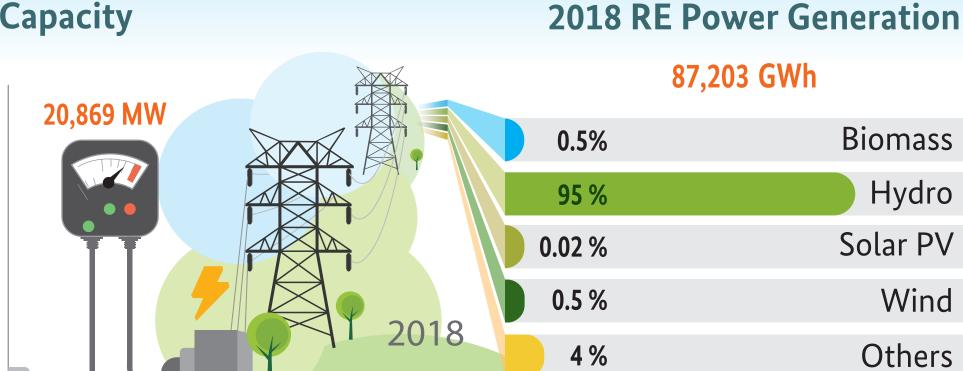
### **ACTIVITIES**

## **RENEWABLE ENERGY**

#### **2018 RE Installed Capacity**

1%


1 %





131 MW

Wind 8 Projects 240 MW









**RE Development Status** 

